

FITTING INSTRUCTIONS FOR

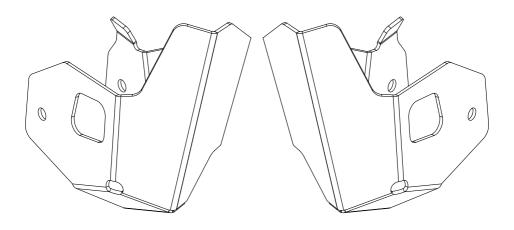
Rear Shock Guards

SKU

COMPATIBILITY

KS0379

Toyota Prado 150 & FJ Cruiser



Included contents						
QTY	COMPONENT	QTY	COMPONENT			
2	Rear Shock Guards (LHS and RHS)	4	M10 x 25 Flanged Hex Bolts			
4	M10 Uni-Strut Nuts	4	M10 DIN Washers			



Bolt Torque							
DIAMETER (mm)	5mm	6mm	8mm	10mm	12mm		
NEWTON-METRES (Nm)	5 Nm	9 Nm	22 Nm	44 Nm	77 Nm		


Let's get to work.

Preparation

- We want a nice clean starting surface, so remove any dirt and debris from the mounting surfaces on the shock absorber mount.
- Depending on your setup, it might be easier to install the Shock Guards with the rear wheels off to allow clear access to the mounting points.

Installation

- Position the guard over the shock absorber, ensuring the top tab is seated in the hole as shown.
- 2. Check clearances around the guard.




Installation cont.

- 3. Using the M10 bolts, washers and nuts, loosely install the bottom inwards mount.
- 4. Repeat for the outer mount, with the M10 bolt and washers as shown.
- Adjust the positioning of the guard if needed. Before fully tightening the guard, pull the guard forward and down to ensure maximum clearance to the handbrake line. Torque all bolts to required torque as per table.
- 6. Repeat for the other side, and that's all there is to it!









Local Knowledge & Assistance

We know half the fun of building your dream 4x4 is getting your hands dirty. But we also know that sometimes, things don't go to plan. If in the pursuit to build the ultimate setup you find yourself off-track, we're here to help you get unstuck.

For further information call 07 3180 1470 or email info@kaon.com.au

Disclaimer: The products sold by KAON should not be modified, and are for use only on the vehicles specifically stated. KAON will not be liable for any damages arising out of the use or misuse of it's products. It is the customers responsibility to ensure the products are safely and properly used and installed. KAON consistently seeks to improve it's products and reserves the right to make changes to any product.