

FITTING INSTRUCTIONS FOR

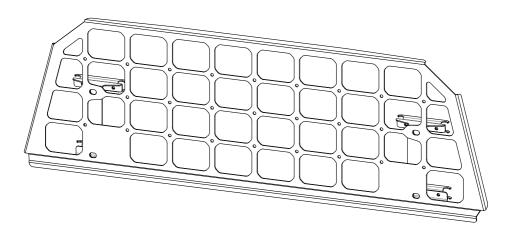
# **Light Cargo Barrier**

SKU

COMPATIBILITY

KS0017

#### Ford Everest Next Gen & Gen 2



Included contents							
<b>Q</b> T Y	COMPONENT	QTY	COMPONENT				
1	Light Cargo Barrier	8	M6 x 16 Flanged Hex Bolt G8.8				
2	Head Rest Brackets	4	M10 x 20 Black Plastic Knob				
4	Clamping Brackets						
			20 minutes / Half a beer				

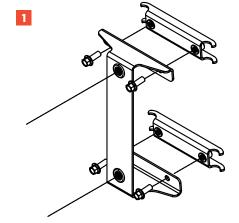
For further information contact KAON on 07 3180 1470 or info@kaon.com.au

## Let's get to work.

#### Installation

 Lift up the head rests and attach head rest bracket using the clamping brackets and M6 bolts. The shorter end of the bracket should be at the top of the head rest.






### Installation cont.

- 2. Attach the barrier to the headrest brackets using the supplied M10 knobs supplied.
- That's it, you're done! The barrier can be quickly removed by uninstalling the plastic knobs.







### NOTICE

This barrier has not been tested to Australian Standards, and is intended as a pet barrier or for use when off-road. We cannot confirm compatible fitment of the this barrier with child restraints, due to the number of possible variations. Whilst it may work with your configuration, we recommend the use of a seat belt protector where any contact occurs between any seat belt or restraint and the barrier.

Bolt Torque							
DIAMETER (mm)	5mm	6mm	8mm	10mm	12mm		
NEWTON-METRES (Nm)	5 Nm	9 Nm	22 Nm	44 Nm	77 Nm		



#### Local Knowledge & Assistance

We know half the fun of building your dream 4x4 is getting your hands dirty. But we also know that sometimes, things don't go to plan. If in the pursuit to build the ultimate setup you find yourself off-track, we're here to help you get unstuck.

For further information call 07 3180 1470 or email info@kaon.com.au

Disclaimer: The products sold by KAON should not be modified, and are for use only on the vehicles specifically stated. KAON will not be liable for any damages arising out of the use or misuse of it's products. It is the customers responsibility to ensure the products are safely and properly used and installed. KAON consistently seeks to improve it's products and reserves the right to make changes to any product.